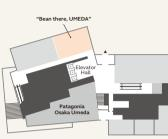
# **Floor Map**



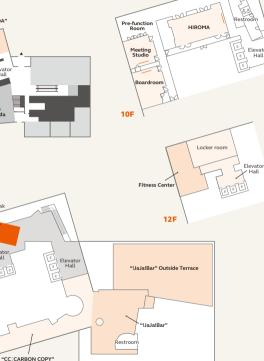
1F

Restroom Hall

11F

Front Desk

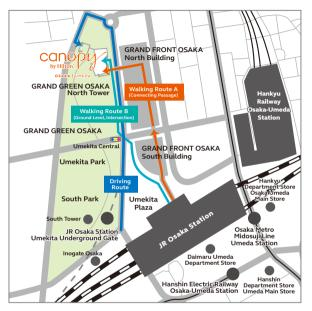
Elevator



Canopy by Hilton Osaka Umeda GRAND GREEN OSAKA North Tower 6-38 Ofukacho, Kita-ku, Osaka 530-0011 Japan TEL: +81 6 7658 5300 FAX: +81 6 7658 5304







### Access by Train

From JR Osaka Station: Approximately 7 minutes on foot

From Kyoto: Approximately 30 minutes from "Kyoto Station" to "Osaka Station" via the JR Kyoto Line From Kobe: Approximately 25 minutes from "Kobe Station" to "Osaka Station" via the JR Kobe Line From Wakayama: Approximately 1 hour from "Wakayama Station" to "Osaka Station" via JR Hanwa Line From Tokyo: Take the JR Tokaido Shinkansen from "Tokyo Station" to "Shin-Osaka Station"

(Approximately 2 hours and 30 minutes)

From "Shin-Osaka Station," take the JR line one stop to "Osaka Station" for 5 minutes.

### **Expressways and Highways**

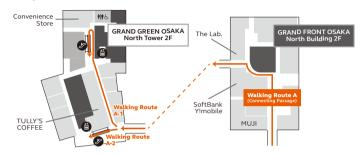
### From "Umeda" exit on Hanshin Expressway No. 11 Ikeda Line:

Approximately 2 minutes toward JR Osaka Station. Turn right onto Kita-Umeda Dori / Osaka City Road Kujo Umeda Line, and the building is on the left in front of you.

Parking: 19 spaces available, ¥5,000 per night (24 hours), ¥600 per hour, ¥300 per 30 minutes thereafter

# $\langle$ Walking Route A (Connecting Passage) angle

From the 2nd floor of JR Osaka Station, proceed through the South Building and North Building of GRAND FRONT OSAKA to reach the North Tower of GRAND GREEN OSAKA.



"Bean there, UMEDA

# Walking Route A-1

Turn right, take the escalator down, and proceed to the main entrance of the hotel.

### Walking Route A -2

Take the nearby escalator down and turn right. Pass by the café "Bean there, UMEDA," and proceed to the hotel entrance on your right.

## $\langle \mathsf{Walking Route B} (\mathsf{Ground Level}, \mathsf{Intersection}) \, \rangle$

From the front of JR Osaka Station, head northwest from the Umekita Plaza on the 1st floor of GRAND FRONT OSAKA, passing through the South Building. Cross the Umekita Central Intersection and enter through the entrance next to Patagonia Osaka, Umeda on your left. Take the nearby stairs up to the hotel entrance.

# $\langle \text{Driving Route} \rangle$

Head north between GRAND FRONT OSAKA and GRAND GREEN OSAKA, then turn left.

Enter the hotel parking on the 1st basement level through the entrance of the GRAND GREEN OSAKA North Building parking lot on your left. Canopy by Hilton Osaka Umeda

GRAND FRONT OSAKA

North Building 1F

Patagonia

Osaka,

Umeda

Walking Route B Ground Level, Intersection

